

DWSD Community Meeting: Midtown and New Center

April 27, 2021

DWSD Community Meeting

Since 2019, the Detroit Water and Sewerage Department (DWSD) has taken a data-driven approach to upgrade the water and sewer systems and is investing about \$100 million a year.

The Capital Improvement Program (CIP) leverages the \$50 million annual lease payment from the Great Lakes Water Authority as well as operational improvements at DWSD.

The projects for this year include your neighborhood.



DWSD Capital Improvement Program Update

DWSD has invested \$200M in capital improvement projects since 2019

Water main, hydrant and lead service line replacement

Sewer lining and replacement

Green Stormwater Infrastructure installations

 Condition assessments and other data are used to determine necessary upgrades

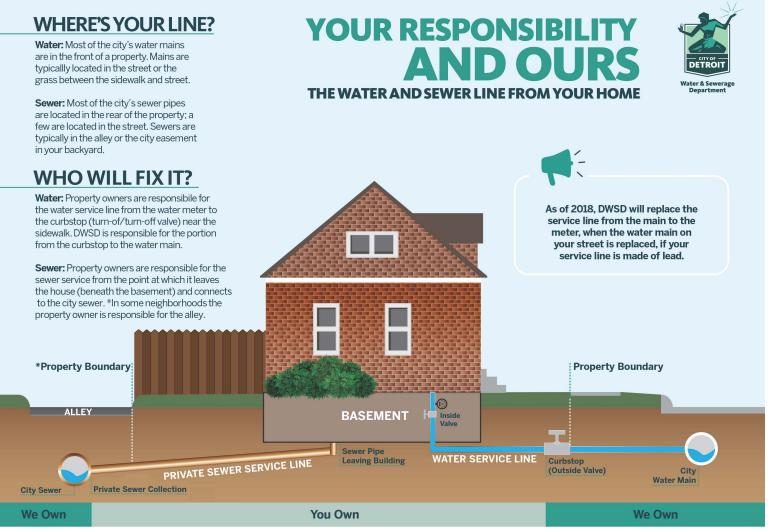
DWSD and our contractors have:

 Replaced 66 miles of water main and more than 1,155 lead service lines

- Replaced or lined 50 miles of sewer collection piping
- Installed 11 bioretention gardens
- DWSD crews also performing preventative maintenance tasks




Infrastructure Responsibility





What to Expect

- DWSD and contractors provide advance notification of construction
 - Lead Service Line Replacement Program packet with agreement form (if water upgrade)
 - Door hanger notice within one week prior to construction
- Construction is disruptive and dirty we will take every effort to reduce impact
 - Most projects involve some excavation and traffic control measures
 - Equipment may be staged on an empty lot with owner's permission, on the right-of-way and/or in the alley
 - Tree trimming or removal may take place in order to access the pipes and other infrastructure
 - If sewer pipes are being lined, you may smell an odor temporarily
 - Workers will follow COVID-19 safety protocols







What to Expect (continued)

- Contractors are required to alert customers of any service interruptions
 - Notices depending on if it's water or sewer service interruptions
 - Please follow the instructions
- Water main and lead service line replacement notices have flushing instructions – please follow the steps
- Property restoration, such as lawns, sidewalks, driveways and fences occur after construction, as weather permits and between April - October





WATER SYSTEM: Lead Service Line Replacement

- A Lead Service Line Replacement Program packet is distributed door-to-door on the street(s) where the water main will be replaced with a FAQ, step-by-step, flushing instructions and homeowner/ occupant agreement to authorize replacement of the private portion if a lead pipe is discovered
 - Lead service lines are two inches or less in diameter and typically at single-family homes and small storefronts
 - Completed agreements can be emailed or sent via postal mail
 - Resident is mailed a copy of signed agreement
- Within 1-2 weeks of construction, the first door hanger notice is distributed along with a pitcher filter as a precautionary measure for every house on the block of the water main replacement





WATER SYSTEM: Lead Service Line Replacement

(continued)

 This DWSD Lead Service Line Replacement Program packet is distributed to homes and businesses on the street of the water main replacement

WORKING HARD FOR YOU

LEAD SERVICE LINE REPLACEMENT PROGRAM



Read the information in this packet, sign the agreement and

DWSD will not replace your portion of the service line (from the curb box to your house) without your permission. Lead levels in your home may increase if you refuse to replace your portion of the lead service line. DWSD cannot reconnect your lead service line to the new water main. If you choose to not replace your lead service line, you will have a water service interruption.

DWSD Lead Service Line Hotline:

313-964-9300

is on your street. This offer will not be availab complete. This notice applies only to the houses



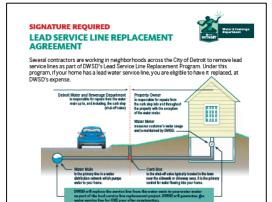
Part Lange

313-964-9300



their doors in the designated pr





ission to r

ate Insurani

ille the lead

sted before

give separa 964-9300.

er and clear

WATER MAIN REPLACEMENT PROGRAM **FLUSHING INSTRUCTION**

As a precaution, DWSD is providing residents with a free water filter that will move any lead and sediment from water during and after construction.

DWSD is replacing the water main that serves your home. The pipe connecting your home to the water main may be made of lead. The water provided to Detroit Water and Sewerage Department (DWSD) customers is treated to reduce corrosion of lead and other pipe materials in drinking water. Construction on your service line may cause sediment to loosen, which may contain lead particulates. Use the filter for all drinking and cooking water. Water is safe for showering and other uses. Follow the manufacturer's guidelines for using and maintaining the filter.

Flush your pipes before drinking

During the construction period, take the following actions once a week:

Do not consume tap water, open hot water faucets or use icemakers or filtered water dispensers until you complete these steps:

- Remove the faucet aerator (screens) from a faucet in the lowest level in your
- Continue removing the aerators at each faucet and turning on all cold water taps as you move to the top floor of your house.
- Let the water run for at least 5 minutes at the last tap you opened (top floor).
- Turn off each tap starting with the first tap you opened

(bottom floor), then rinse and re-install the aerators





LEAD SERVICE LINE REPLACEMENT PROGRAM-FAO

What is a service line?

A service line connects the water main in the street to your house. DWSD owns and maintains service lines from the water main in the street to the curb box, usually located near your. property boundary. Customers are responsible for service nee from the curb boy into the home at the water mete

What homes typically have lead service lines? If your Detroit home was built prior to 1950, your service line may be made of lead and need to be replaced. DWSD stopped using lead on the DWSD portion of the service line around


How do I know if I have a lead service line?

Service lines can be made of plastic, copper, lead or galvanized steel. Get a magnet and a coin, and then follow these steps to find out which you have:

- Locate where the service line comes into your home, near the water meter and your shut-off valve. Look for the pipe running between your shut-off valve and either the wall or the floor.
- If the magnet sticks to the pipe, it's galvanized steel and does not need to be replaced Gently scratch the surface of the pipe with the coin. If the scraped area is shiny, is silver in color and the magnet doesn't stick, it's made of lead. It may have a bulge near the valve. If so, it is a lead pipe and **does** need to be replaced.
- If it is copper in color and the magnet doesn't stick, it's copper and does not need to
- If the pipe is white or grey and the piping is joined with a clamp, screw or glue. it's plastic and does not need to be replaced

If you have a lead service line inside your home, call 313-964-9300 to start your replacement process. The material buried in your yard may be different from the material you can see inside your home. Even if you do not have lead inside the house, the contractor will still excavate the curb box in your front yard.

STEP-BY-STEP PROCESS FOR REPLACING LEAD SERVICE LINES



1. IF THE LINE IS COPPER the contractor will connect your service to the new water main

- 2. Contractor will restore property
- 3. No other action is required
- 1. IF THE LINE IS LEAD the contractor will inform you and schedule an appointment for an Interior inspection of the service line
- 2 A copper service line will be installed from the new water main to your
- 3 Your water meter will be reinstalled or replaced.
- 4. The contractor will restore property
- 5. You will continue to own and be responsible for the replaced water service line from the curb stop into the home. DWSD will guarantee the the date of replacement
- You can check the service line inside your house at any time during this process (see the DWSD FAC brochure for details) and call us at 313-964-9300 to schedule your replacement sooner.
- You may request to have your water tested at any time. Visit detroitmi.gov/DWSD and search "lead and copper sample request form." If you do not have internet access, please call 313-964-9300



WATER SYSTEM: Construction Planned

- Water main replacement includes exploratory digging at every stop box (turn-on/off valve) at each home or small business to verify service line material, whether lead or copper, to see if service line replacement is necessary
- Scheduled streets for your project:
 - 3rd Avenue from Euclid to Pallister
 - Delaware Street from 3rd Avenue to Woodward Avenue
 - Pallister Avenue from John C Lodge to 3rd Avenue
 - Virginia Park from John C Lodge Freeway Service Drive to Woodward Avenue
 - West Bethune from west of Seville to 3rd Avenue



SEWER SYSTEM: Construction Planned

- Sewer upgrades will involve either point repairs and/or lining, with both requiring residents/businesses serviced by that sewer to not use the drains, sinks, toilets for a set time
 - Easement access may be required and contractor may need to remove and replace fences
- Scheduled streets for your project:
 - Brewster Homes, various streets
 - Winder from Brush to Chrysler Service Drive
 - Wilkins from Brush to Beaubien
 - 3rd avenue from Edison to Pallister
 - 2nd avenue from Edison to Lothrop
 - Atkinson from John C Lodge Service Drive to Woodward
 - Bethune from John C Lodge to Woodward
 - Blaine from John C Lodge Service Drive to Woodward
 - Clairmount from John C Lodge Service Drive to Woodward
 - Delaware Street from 3rd Avenue to Woodward Avenue
 - Edison from John C Lodge Service Drive to Woodward

- Euclid from John C Lodge Service Drive to Woodward
- Gladstone from John C Lodge Service Drive to Woodward
- Hazelwood from John C Lodge Service Drive to Woodward
- Lothrop from John C Lodge Service Drive to 3rd Avenue
- Pallister from John C Lodge to Woodward
- Pingree from John C Lodge Service Drive to Woodward
- Philadelphia from John C Lodge Service Drive to Woodward
- Seward from John C Lodge Service Drive to Woodward
- Taylor from John C Lodge Service Drive to Woodward
- Virginia Park from John C Lodge Service Drive to Woodward
- Woodward from Edison to Lothrop



Next Steps

- Water Upgrade Construction is underway
- Sewer Upgrade Construction <u>begins May 3</u>
- Keep posted to updates on Nextdoor
- Email questions or concerns to <u>dwsd-publicaffairs@detroitmi.gov</u>





Questions?



Detroit Water & Sewerage Department

Email: DWSD-publicaffairs@detroitmi.gov

For more information visit: www.detroitmi.gov/dwsd

FOLLOW US!



